

Technocraft Industries (India) Limited

Regd. Office: Technocraft House, A-25, Road No. 03, MIDC Industrial Estate, Andheri (East), Mumbai - 400093, Maharashtra, India Tel: 022-4098 2222; Fax No. 4098 2200; CIN No. L28120MH1992PLC069252 E-mail: investor@technocraftgroup.com ; website: www.technocraftgroup.com

May 29th, 2025

To, National Stock Exchange of India Ltd. Exchange Plaza, Bandra Kurla Complex, Bandra (E), Mumbai- 400051 Ref: Script Name: TIIL

BSE Limited Listing Department P.J. Towers, 1st Floor, Dalal Street, Fort, Mumbai – 400 001 **Script Code: 532804**

Dear Sir / Madam,

Sub: Investor Presentation

Pursuant to regulation 30 of SEBI (Listing Obligation and Disclosure Requirement) Regulation, 2015, please find enclosed herewith Investor Presentation for the quarter/period ended March 31, 2025.

Thanking You,

Yours truly,

For Technocraft Industries (India) Limited

Sharad Kumar Saraf Chairman & Managing Director [DIN: 00035843] Encl. as above



Where The Best Is Yet To Come ...

INVESTOR PRESENTATION Q4 FY25

DISCLAIMER

This presentation and the following discussion may contain "forward looking statements" by Technocraft Industries (India) Ltd. ("TIIL" or "the company") that are not historical in nature. These forward looking statements, which may include statements relating to future state of affairs, results of operations, financial condition, business prospects, plans and objectives, are based on the current beliefs, assumptions, expectations, estimates, and projections of the management of TIIL about the business, industry and markets in which TIIL operates.

These statements are not guarantees of future performance, and are subject to known and unknown risks, uncertainties, and other factors, some of which are beyond TIIL's control and difficult to predict, that could cause actual results, performance or achievements to differ materially from those in the forward looking statements.

Such statements are not, and should not be construed, as a representation as to future performance or achievements of TIIL. In particular, such statements should not be regarded as a projection of future performance of TIIL. It should be noted that the actual performance or achievements of TIIL may vary significantly from such statements.

TECHNOCRAFT INDUSTRIES (INDIA) LTD.

- A leading and well diversified Industrial Group.
- A Government recognized International Trading House accredited with National Award Trophy for outstanding export performance.

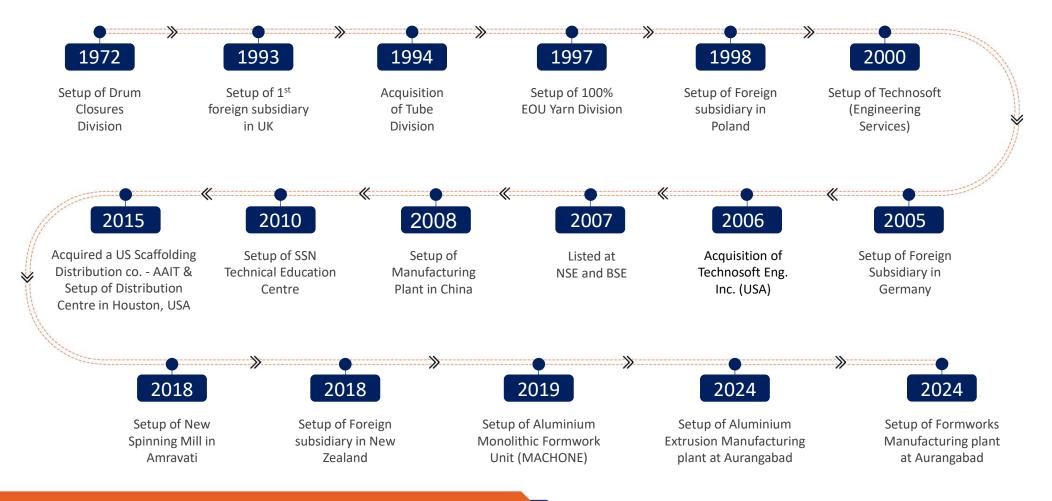
- Exports to more than 80 countries worldwide.
- Manufactures and exports multiple products like Drum Closures, Scaffolding Systems, Textiles and Engineering & Designing services.
- Listed on Bombay Stock Exchange (BSE)and National Stock Exchange of India.
- Has its own marketing offices & warehouses in U.S.A,
 Canada, U.K, Poland, New Zealand, UAE, Germany, Brazil,
 China, Denmark and Netherlands.

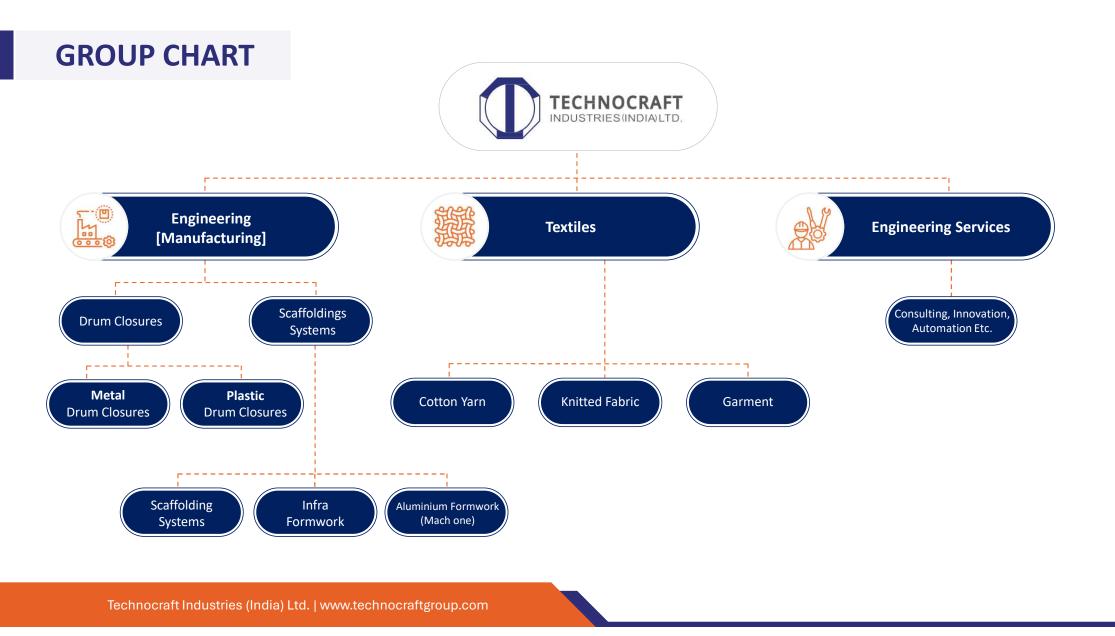


- Technocraft was established in Year 1972 with manufacturing of Steel Drum Closures and with constant innovation and expansion today it is the largest producer and exporter of Drum Closures in the world.
- In 1994 it diversified into manufacturing and exports of Steel Tubes which was later forward integrated into manufacturing of Scaffolding Systems and Formworks.
- In 1997, it further diversified into manufacturing of premium quality Cotton Yarn, Fabric & Garment. The unit was accorded 100% EOU status.
- In 2004, it went for major expansion and forward integration drive to become A Fully Vertically Integrated Textile Mill comprising Knitting, Dyeing, Finishing and Sewing operations for production of high-quality Knitted Fabrics & knitwear.
- The Company believes in constant expansion by providing most consistent and impeccable quality and services to their valuable clients worldwide.
- Technocraft is committed to ensure steady growth of the organization by determining and meeting requirements and enhancing satisfaction of internal and external customers & stakeholders.



THE JOURNEY





GEOGRAPHICAL PRESENCE



- Shivale Infraproducts Pvt. Ltd.
- Techno Defence Pvt. Ltd.
- Technocraft Fashions Ltd.
- Technocraft Textiles Ltd.
- Technocraft Formworks Pvt. Ltd.
- Technocraft Extrusions Pvt. Ltd.
- BMS Industries Pvt. Ltd.
- Technosoft Engineering Projects Ltd



- AAIT/Technocraft Scaffold Distribution LLC
- Technosoft Engineering, Inc.
- Technosoft Innovations Inc.
- Technosoft Services Inc.



Technosoft APS



• Technosoft Integrated Solutions Inc



• Anhui Reliable Steel Technology Co. Ltd.



• Technosoft Engineering Solutions



- Technocraft International Limited
- Technosoft Engineering UK Ltd

New Zealand • Technocraft NZ Ltd Germany Technosoft GmbH UAE • Highmark International Trading F.Z.E Poland • Technocraft Trading Spolka, Z.O.O **Brazil**

• AAIT - Technocraft Brazil LTDA.

DRUM CLOSURES – OVERVIEW

The company specializes in manufacturing and supply of Steel Drum Closure. Manufacturing facilities are supplemented with good Research and Development facilities and facilities for Quality Control, Testing and Packaging. The Company is the largest manufacturer of steel drum closures having worldwide market share of approximately 36%. Company produces wide variety of closures ranging from fully automatic flange insertion system to cap-sealing tools. The Company has manufacturing facilities in India as well as in China.



Drum Closures



Nylon & Plastic Plugs



Capseal Closures



Canseal Closures



Insertion Dies



Clamps

DRUM CLOSURES – STRENGTH

Complete product portfolio

- Flanges, Gaskets, Epoxy and Phenolic Lacquered Closures
- Stainless Steel Closures
- Lever Latches for Fibre and Metal Drum Locking Rings

Relationships

01

02

03

- Marketing & Distribution setup spreads to over 80 countries
- Largest market share globally (ex- China)
- Longstanding relationships ensures higher repeat and referral orders





Innovation

- Designed & developed the next generation patented technology for manufacturing of drum closures
- Three global patent products for manufacturing of GRT Flanges, Octagonal
- Clinched and Drum Top
- In-house facility for Tool & Die manufacturing & designing



SCAFFOLDING SYSTEMS – OVERVIEW

The Company is into manufacturing of high quality and high-performance engineering modular panel shoring system which is used in residential and commercial building constructions, Industries, and Infrastructure.

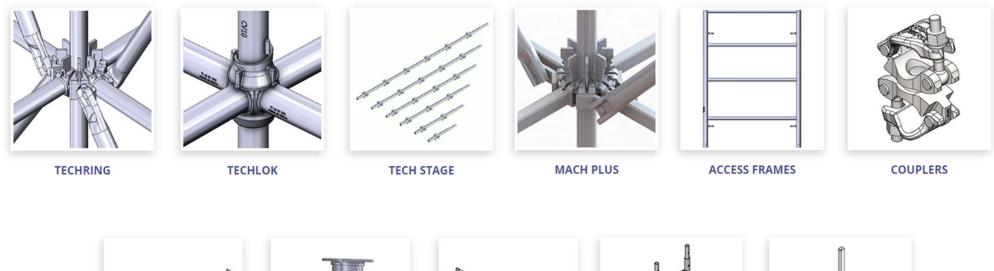
Company manufactures high quality steel tubes in-house which is one of the major components of Scaffolding Systems. Scaffolding system has been designed keeping in mind the ease of erection, health and safety regulations & without loose fitting and hardware. Company is present in premium segment of scaffolding business.

The company is a leading manufacturer and supplier of Formwork for the Buildings and Infrastructure projects. It is in this business since 2010 and is currently producing multiple type of formwork systems for different requirements in construction.



- **New product** Manto panels For Global markets, Mach Alu ply system For Wall form , 10K Shoring Systems for USA, Tech Euro- 3 props.
- **New facilities** Powder Coating systems, Aluminum Fabrication.
- **New processes** Robotic welding & Material Handling cells for Mild steel as well Aluminum.
- > Development in plants Establishment of in house six axes Robot Integration for steel & Aluminum welding with additional external axes & Material
- **handling with offline programming of Robots** Resulting into effective utilization of manpower & improved Reliability & on time Delivery.
- **New facilities in progress** Installation of Roof top Solar power Panels for Green Power generation.
- > New Products in pipeline Self Climbing Screen system, Suspended scaffold access system, Heavy Duty Post, Heavy Duty frames for Retaining wall.

SCAFFOLDING SYSTEMS – PRODUCTS





SCAFFOLDING ACCESSORIES



PLANKS AND WALKWAYS

STAIR & LADDER SYSTEM



SYSTEM RACK AND BASKET

SCAFFOLDING SYSTEMS – PRODUCTS



MACH DECK



MACH ONE - MONOLITHIC




MACH INFRA



MACH ALUPLY




SHORING FRAMES




SPECIAL PROFILES

SCAFFOLDING SYSTEMS – PROJECTS SNAP SHOTS

Ringlock System used for Washington, USA Bridge repair





SCAFFOLDING SYSTEMS – PROJECTS SNAP SHOTS

Ringlock + Machplus System used for Over head water tank construction at Qatar



SCAFFOLDING SYSTEMS – USE OF LATEST TECHNOLOGY



Robot welding at

Scaffolding Dept.

Pick & Place Robot





Robot at Mach one (Aluminium Welding)

SCAFFOLDING SYSTEMS – RECENT PROJECT – TECHNOCRAFT EXTRUSIONS PVT LTD

The Company through its wholly owned subsidiary - Technocraft Extrusions Pvt. Ltd. (**TEPL**) has setup a state of Art Aluminum Extrusion manufacturing unit at Bidkin region of Aurangabad in Maharashtra. TIIL is already having Aluminum Fabrication activity at Murbad (Maharashtra) and Extrusion being an additional activity.

Capacity: 1500 MT per month
 Extrusion size: Up to 300mm C channel
 Extrusion lines: 2 lines - 7" line and 9" line
 Ingot manufacturing: In-house

SCAFFOLDING SYSTEMS - RECENT PROJECT- TECHNOCRAFT FORMWORKS PVT LTD

The Company through its wholly owned subsidiary - Technocraft Formworks Pvt. Ltd. (TFPL) has setup a state of Art Aluminum Fabrication and Steel Fabrication manufacturing unit at Bidkin region of Aurangabad in Maharashtra. TIL is already having Steel Fabrication manufacturing and Aluminum Fabrication activity at Murbad and Shivale (Maharashtra).

- > Capacity: 60,000 sqm per month
- > Automatic panel welding on Robots

- > Conveyor based Auto lacquering line
- > ERP driven packaging and dispatch





Pier Head Segment

Mach AluPly

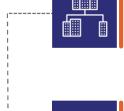
TEXTILE – OVERVIEW

Company has integrated Textile plant for manufacturing Cotton Yarn, Fabric (Greige & Dyed) and Garments in India.

| A. Spinning – Cotton Yarn | B. Knitted Fabric and Dyed Yarn | C. Dyeing & Finishing | D. Garments |
|----------------------------|---------------------------------|-----------------------------|---------------------------------------|
| Company has units for | Company is Manufacturing | Equipped with Fabric dyeing | Technocraft is one of the |
| Manufacturing of cotton | & Exporting Cotton and | facility with computerized | premier, wholly integrated |
| Greige yarn at Amravati | Synthetic Blended fabric | color matching on Data | manufacturer of premium |
| (Maharashtra). | and Fabric made from Dyed | Color Spectrophotometer | quality knitwear which makes |
| | Yarn. Due to in-house | SF 600 to get accurate 'lab | it one of the leading textile |
| "TECHNOCRAFT" is an | spinning, company is able to | to bulk' matching and | and apparel manufacturer in |
| internationally renowned | offer a strategic advantage | consistent dyeing lots | India. It has two units - one at |
| brand name due to its most | to its customers in terms of | continuity. | Amravati (Maharashtra) and |
| consistent and premium | better-quality products at a | | another one at Betul (MP). |
| quality Yarns. The Company | shorter lead-time. | Capacity: Dyed Fabric 4800 | |
| has won number of awards | | MT/ Annum | |
| for export excellence, | Capacity: Greige Fabric | | Capacity at Amravati Unit – 60 |
| including Best Export | 8000 MT/ Annum | | Lacs Pcs/ Annum and Betul |
| Performance by hands of | | | (MP) Unit – 24 Lacs Pcs/ |
| Prime Minister of India. | •••• | •• • | Annum |
| No of Spindles: 62,000 | | | |
| Capacity: Greige Yarn | | | |
| 14,400 MT/ Annum | | | |
| | | | |
| | | | |
| | | | |



TECHNOSOFT ENGINEERING PROJECTS LTD. – OVERVIEW



Technosoft Engineering Projects Limited is a subsidiary of Technocraft Industries (India) Ltd.



It is a global technology services company offering broad-based engineering, designing and IT services using a variety of client-partnership models for delivery.



It's client base spans various industry verticals including heavy machinery, automotive, aerospace, manufacturing, oil & gas, high-tech, telecom, healthcare and financial services. The client base is widely spread globally including many clients from US, Canada, UK and Germany.

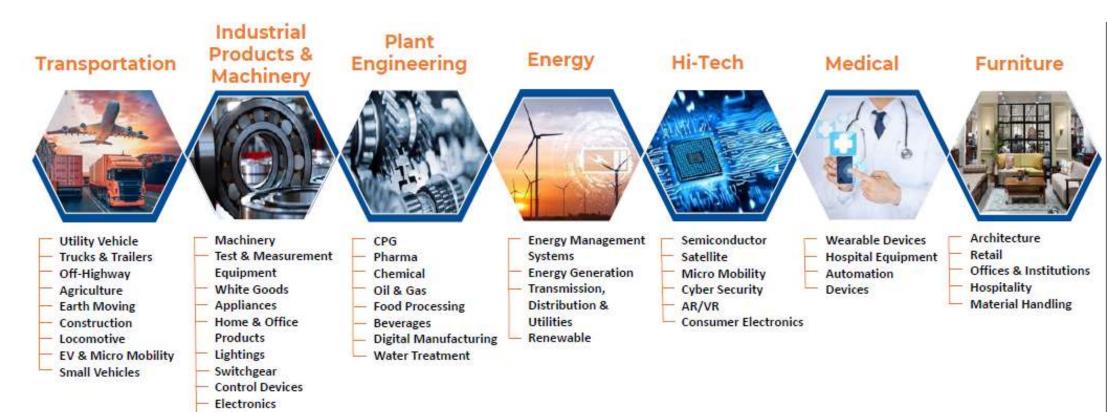


It has a strong team of 800 plus Engineers and designers located worldwide. Its engineers and designers are equipped with state-of-the-art hardware and software tools, including tools for 3-D modeling, Finite Element Analysis and process simulation.



TECHNOSOFT ENGINEERING PROJECTS LTD. – INDUSTRY VERTICALS

Empowering Industries Through Innovative Solutions



Technocraft Industries (India) Ltd. | www.technocraftgroup.com

Robots

CORPORATE SOCIAL RESPONSIBILITY





Shanti Seva Nidhi

Shanti Seva Nidhi (SSN), a public charitable Trust, is a CSR activity of Technocraft.

It was established in 1994 with the view to develop technology in the region and with objectives of running Educational Institutes, providing Medical Assistance, arranging Social and Cultural events, helping and supporting measures for total uplift of Human personality Physical, Mental and Spiritual.

The initiatives span over issues like Education, Skill Development, Water Conservation, Environment Protection, Public Health and Woman and Youth Welfare.

In 2010 SSN tied up with Nettur Technical Training Foundation (NTTF), Bengaluru to bring the esteemed Institute in Maharashtra for the first time and aimed at promoting purposeful Technical Education for the youth of India. With vision and mission to transforming the life of youth, SSN started various programs in Murbad region, which is comparatively a backward region.

It has setup a state of art Technical Education Centre at Murbad Taluka. The campus is 10 acres of lush green landscaped plot with academia, hostels and staff quarters. Apart from the Main Building which is used as Study and Training center for the students, it also has facility of Students' Hostel, Canteen, Staff Quarters, Library, computer lab, workshop hall for practical experience and open area for Sports and recreational activities.

CONSOLIDATED PROFIT & LOSS STATEMENT – QUARTERLY FINANCIAL RESULTS

| Particulars | Amount in INR Lakhs | | | % Change | |
|---|-------------------------------|-----------------------|--------------|------------------|--|
| | Jan - Mar 25 | Oct - Dec 24 | Jan - Mar 24 | Y-o-Y (3 months) | |
| Operating Revenue | 70,228 | 64,433 | 59,255 | 19% | |
| Other Income | 2,884 | 622 | 3,300 | -13% | |
| Total Revenue | 73,112 | 65,056 | 62,555 | 17% | |
| Cost of Goods Sold | 33,094 | 31,319 | 29,620 | 12% | |
| Employee benefits expense | 8,086 | 8,606 | 7,157 | 13% | |
| Finance costs | 1,791 | 1,207 | 946 | 89% | |
| Depreciation and amortisation expense * | 2,978 | 2,879 | 1,823 | 63% | |
| Other expenses | 18,012 | 15,263 | 14,072 | 28% | |
| Total Expenses | 63,962 | 59,274 | 53,619 | 19% | |
| * Depreciation increased due to commissioning of t | wo plants at Aurangabad and o | ne plant at Amravati. | | | |
| Profit Before Tax & Exceptional Item | 9,150 | 5,782 | 8,936 | 2% | |
| Profit Before Tax & Exceptional Item as a % of Operating Revenue | 13% | 9% | 15% | | |
| EBITDA (before Exceptional Items) | 13,919 | 9,868 | 11,706 | 19% | |
| EBITDA as a % of Operating Revenue | 20% | 15% | 20% | | |

CONSOLIDATED PROFIT & LOSS STATEMENT – ANNUAL

| | Amount ir | INR Lakhs | % |
|---|-----------------|-----------------|--------|
| Particulars | Apr 24 - Mar 25 | Apr 23 - Mar 24 | Change |
| Operating Revenue | 2,59,558 | 2,18,163 | 19% |
| Other Income | 10,050 | 8,991 | 12% |
| Total Revenue | 2,69,609 | 2,27,154 | 19% |
| Cost of Goods Sold | 1,22,421 | 99,721 | 23% |
| Employee benefits expense | 33,256 | 28,383 | 17% |
| Finance costs | 5,482 | 3,967 | 38% |
| Depreciation and amortisation expense | 10,784 | 6,769 | 59% |
| Other expenses | 62,342 | 50,224 | 24% |
| Total Expenses | 2,34,284 | 1,89,063 | 24% |
| Profit Before Tax & Exceptional Item | 35,324 | 38,091 | -7% |
| Profit Before Tax & Exceptional Item as a % of Operating Revenue | 14% | 17% | |
| EBITDA | 51,590 | 48,826 | 6% |
| EBITDA % of Operating Revenue | 20% | 22% | |

RATIOS

| Deties | ANNUAL | ANNUAL | |
|-----------------------------|-------------------|-------------------|--|
| Ratios | Apr 24 – March 25 | Apr 23 – March 24 | |
| Operating Margin | 16% | 19% | |
| Net Profit Margin | 10% | 13% | |
| Debt Equity Ratio | 0.48 Times | 0.40 Times | |
| Current Ratio | 1.81 Times | 1.97 Times | |
| Debtors (INR Lacs) | 53,845 | 45,394 | |
| Debtors Days | 76 Days | 76 Days | |
| Inventory (INR Lacs) | 74,172 | 71,429 | |
| Inventory Days | 104 Days | 120 Days | |
| Capital Employed (INR Lacs) | 2,01,357 | 1,84,131 | |
| ROCE % | 20% | 23% | |

CONSOLIDATED SEGMENTAL ANALYSIS – REVENUE (QUARTERLY)

| | | % | | |
|----------------------------------|--------------|--------------|--------------|------------------|
| Income from continued operations | | Change | | |
| | Jan - Mar 25 | Oct - Dec 24 | Jan - Mar 24 | Y-o-Y (3 months) |
| Drum Closure Division | 16,619 | 14,324 | 15,303 | 9% |
| Scaffoldings Division | 31,390 | 29,786 | 29,134 | 8% |
| Textiles Division | 18,055 | 16,808 | 11,107 | 63% |
| Engineering & Designing Services | 5,480 | 5,351 | 4,936 | 11% |
| Others | - | - | - | |
| Sub - Total | 71,544 | 66,269 | 60,480 | 18% |
| Less: Inter Unit | 1,316 | 1,835 | 1,225 | |
| Total | 70,228 | 64,433 | 59,255 | 19% |

CONSOLIDATED SEGMENTAL ANALYSIS: EBIT (QUARTERLY)

| Segment Results | Amount in INR Lakhs | | | % Change |
|---|---------------------|--------------|--------------|------------------|
| Profit/(Loss) after Depreciation but Before Finance Cost and Tax | Jan - Mar 25 | Oct - Dec 24 | Jan - Mar 24 | Y-o-Y (3 months) |
| Drum Closure Division | 6,560 | 4,330 | 5,557 | 18% |
| Scaffoldings Division | 3,768 | 3,897 | 2,707 | 39% |
| Textiles Division | -673 | -666 | 242 | |
| Engineering & Designing Services | 731 | 551 | 765 | -4% |
| Others | -158 | 2 | -20 | |
| Total | 10,228 | 8,114 | 9,251 | 11% |

CONSOLIDATED SEGMENTAL ANALYSIS: REVENUE (ANNUAL)

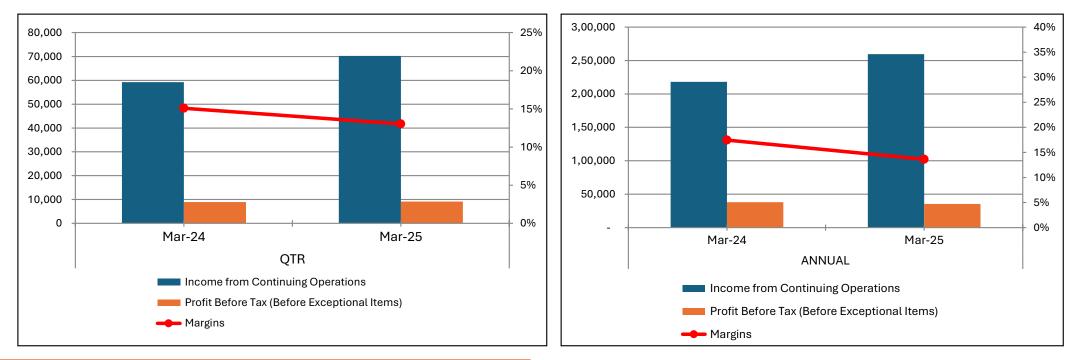
| Income from continued operations | Amount in INR Lakhs | | Amount in INR Lakhs | | % |
|-------------------------------------|---------------------|-----------------|---------------------|--|---|
| | Apr 24 - Mar 25 | Apr 23 - Mar 24 | Change | | |
| Drum Closure Division | 61,766 | 54,303 | 14% | | |
| Scaffoldings Division | 1,24,512 | 1,03,240 | 21% | | |
| Textiles Division | 59,248 | 49,181 | 20% | | |
| Engineering & Designing Services | 20,970 | 19,840 | 6% | | |
| Others | - | - | | | |
| Sub - Total | 2,66,497 | 2,26,564 | 18% | | |
| Less: Inter Unit | 6,938 | 8,401 | | | |
| Total | 2,59,558 | 2,18,163 | 19% | | |

CONSOLIDATED SEGMENTAL ANALYSIS: EBIT (ANNUAL)

| | Amount in INR Lakhs | | % |
|----------------------------------|---------------------|-----------------|--------|
| Segment Results | Apr 24 - Mar 25 | Apr 23 - Mar 24 | Change |
| Drum Closure Division | 22,086 | 18,578 | 19% |
| Scaffoldings Division | 16,879 | 18,384 | -8% |
| Textiles Division | -3,874 | -1,684 | |
| Engineering & Designing Services | 2,968 | 3,782 | -22% |
| Others | -155 | -21 | |
| Total | 37,904 | 39,038 | -3% |

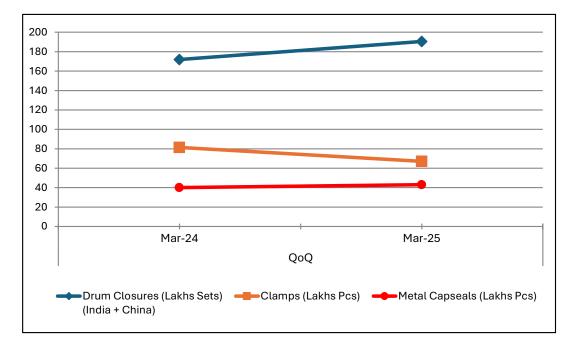
CONSOLIDATED FINANCIALS REVENUE, PBT & MARGIN

| | | | | Amount in INR Lakhs |
|--|-----------------|--------|----------|---------------------|
| Particulars | YoY (3 months) | | ANNUAL | |
| | Mar-24 | Mar-25 | Mar-24 | Mar-25 |
| Income from Continuing Operations | 59,255 | 70,228 | 2,18,163 | 2,59,558 |
| Profit Before Tax (Before Exceptional Items) | 8,936 | 9,150 | 38,091 | 35,324 |
| Margins | 15% | 13% | 17% | 14% |

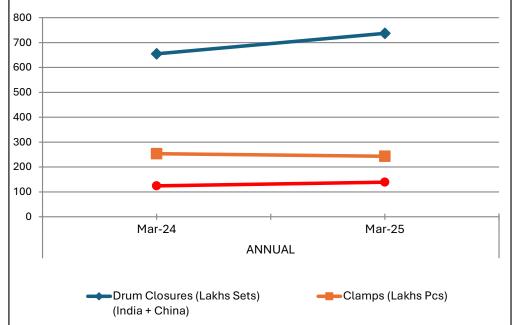


DRUM CLOSURES BUSINESS – VOLUME

| Sales Volume | YoY (3 Months) | | |
|--|----------------|--------|--|
| | Mar-24 | Mar-25 | |
| Drum Closures (Lakhs Sets) (India + China) | 172 | 190 | |
| Clamps (Lakhs Pcs) | 81 | 67 | |
| Metal Capseals (Lakhs Pcs) | 40 | 43 | |



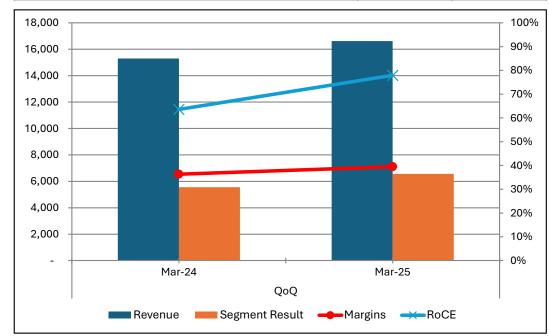
| Sales Volume | ANNUAL | | |
|--|--------|--------|--|
| | Mar-24 | Mar-25 | |
| Drum Closures (Lakhs Sets) (India + China) | 655 | 737 | |
| Clamps (Lakhs Pcs) | 253 | 243 | |
| Metal Capseals (Lakhs Pcs) | 124 | 139 | |



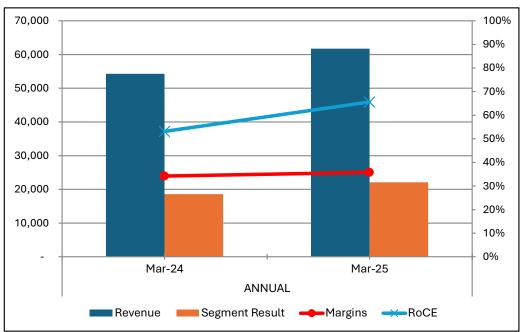
DRUM CLOSURES BUSINESS – FINANCIALS

INR Lakhs

| Consolidated Financials% | YoY (3 | YoY (3 months) | | |
|--------------------------|---------|-----------------|--|--|
| | Mar-24 | Mar-25 | | |
| Revenue | 15,303 | 16,619 | | |
| Segment Result - EBIT | 5,557 | 6,560 | | |
| Margins | 36% | 39% | | |
| RoCE | 64% | 78% | | |



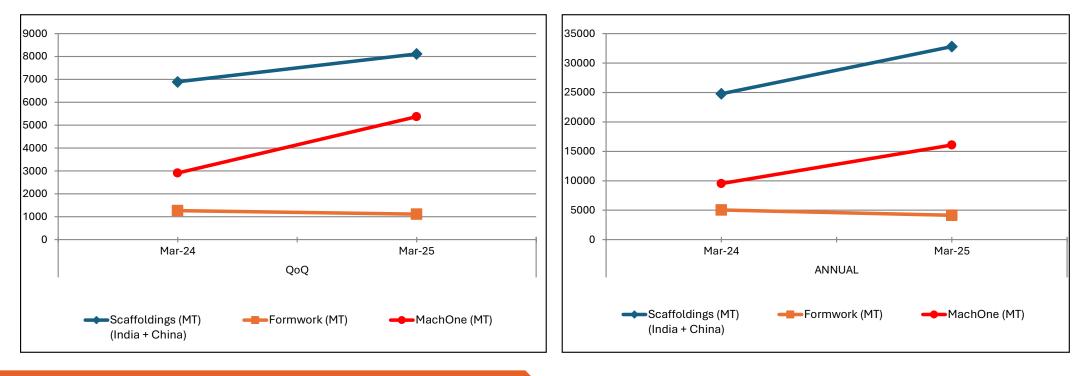
| Consolidated Financials | ANNUAL | | |
|-------------------------|--------|--------|--|
| | Mar-24 | Mar-25 | |
| Revenue | 54,303 | 61,766 | |
| Segment Result - EBIT | 18,578 | 22,086 | |
| Margins | 34% | 36% | |
| RoCE | 53% | 66% | |



SCAFFOLDINGS & FORMWORKS BUSINESS – VOLUME

| Sales Volume | YoY (3 months) | | |
|-------------------|-----------------|--------|--|
| | Mar-24 | Mar-25 | |
| Scaffoldings (MT) | 6,890 | 8,112 | |
| Formwork (MT) | 1,264 | 1,111 | |
| MachOne (MT) | 2,908 | 5,370 | |

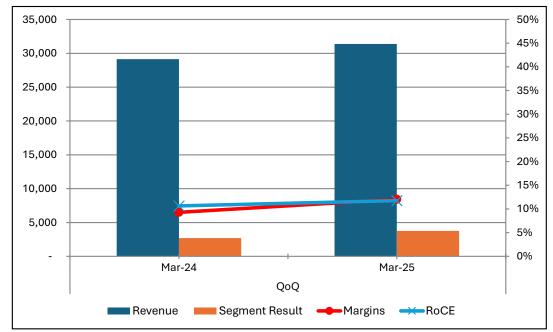
| Sales Volume | ANNUAL | | |
|-------------------|--------|--------|--|
| | Mar-24 | Mar-25 | |
| Scaffoldings (MT) | 24,766 | 32,797 | |
| Formwork (MT) | 5,032 | 4,144 | |
| MachOne (MT) | 9,506 | 16,082 | |



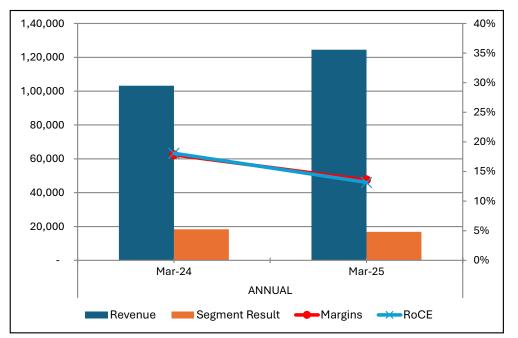
SCAFFOLDINGS & FORMWORK BUSINESS – FINANCIALS

INR Lakhs

| Consolidated Financials | YoY (3 months) | | |
|-------------------------|-----------------|--------|--|
| | Mar-24 | Mar-25 | |
| Revenue | 29,134 | 31,390 | |
| Segment Result - EBIT | 2,707 | 3,768 | |
| Margins | 9% | 12% | |
| RoCE | 11% | 12% | |

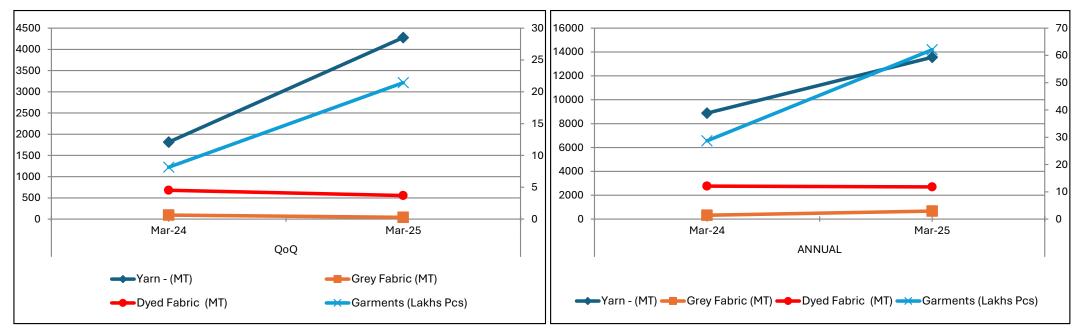


| Consolidated Financials | ANNUAL | | |
|-------------------------|----------|----------|--|
| | Mar-24 | Mar-25 | |
| Revenue | 1,03,240 | 1,24,512 | |
| Segment Result - EBIT | 18,384 | 16,879 | |
| Margins | 18% | 14% | |
| RoCE | 18% | 13% | |



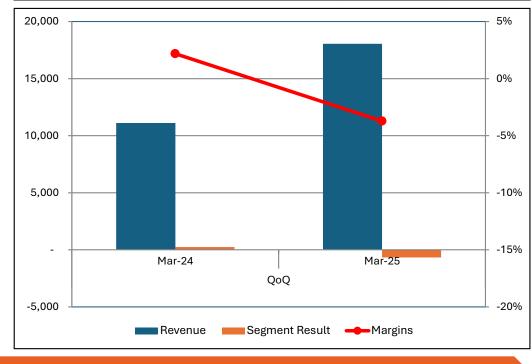
TEXTILE BUSINESS – VOLUME

| Sales Volume | YoY(3 r | nonths) | Sales Volume | ANNUAL | |
|----------------------|---------|---------|----------------------|--------|-----------------|
| Sales volume | Mar-24 | Mar-25 | | Mar-24 | Mar-25 |
| Yarn - (MT) | 1,816 | 4,275 | Yarn - (MT) | 8,874 | 13 <i>,</i> 556 |
| Grey Fabric (MT) | 93 | 41 | Grey Fabric (MT) | 325 | 667 |
| Dyed Fabric (MT) | 678 | 556 | Dyed Fabric (MT) | 2,760 | 2,695 |
| Garments (Lakhs Pcs) | 8 | 21 | Garments (Lakhs Pcs) | 29 | 62 |

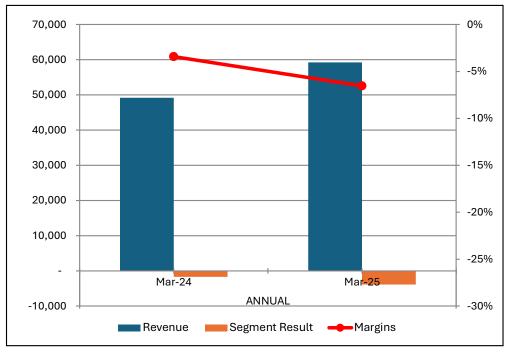


TEXTILE BUSINESS – FINANCIALS

| Consolidated Financials | YoY (3 months) | | |
|-------------------------|-----------------|--------|--|
| | Mar-24 | Mar-25 | |
| Revenue | 11,107 | 18,055 | |
| Segment Result - EBIT | 242 | -673 | |
| Margins | 2% | -4% | |



| Consolidated Financials | ANNUAL | | |
|-------------------------|--------|--------|--|
| | Mar-24 | Mar-25 | |
| Revenue | 49,181 | 59,248 | |
| Segment Result - EBIT | -1,684 | -3,874 | |
| Margins | -3% | -7% | |

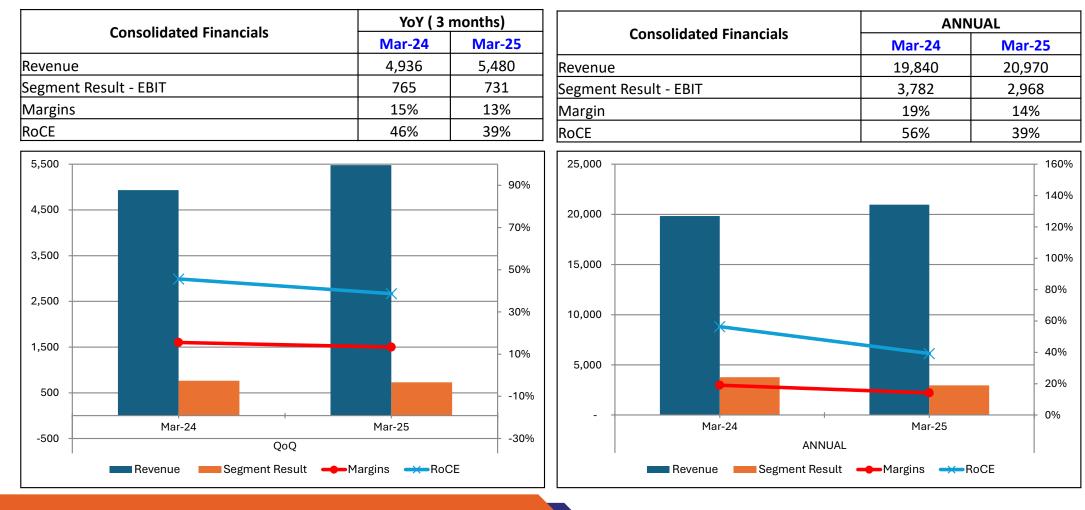


Technocraft Industries (India) Ltd. | www.technocraftgroup.com

INR Lakhs

ENGINEERING & DESIGNING SERVICES – FINANCIALS

INR Lakhs



DRUM CLOSURES – SEGMENT OUTLOOK

- Revenue from Operations increased from ₹ 543 Crores to ₹ 618 Crores for 12 months ended March 2025. EBIT increased by 19% from ₹ 186 crores to ₹ 221 crores, supported by margin improvement and continuous process improvement.
- In-spite of disturbances caused by global geo-political disturbances, the Revenue as well as EBIT have increased by about 14% and 19% respectively for 12 months ended, March 2025. Company continues to be optimistic on this business, which gives regular cash profit and hopes for improved performance going forward.
- No major capex is planned for this division other than maintenance capex in near future.



SCAFFOLDINGS & FORMWORKS – SEGMENT OUTLOOK

- Revenue from Operations increased from ₹ 1032 Crores to ₹ 1245 Crores for 12 months ended March 2025. However, EBIT reduced from ₹ 184 Crores to ₹ 169 Crores.
- Production at two new plants recently set-up in Aurangabad is gradually increasing. Initial year's depreciation (Rs. 14 Crores) along with lower utilization of new plants have resulted into lower EBIT in the segment.
- Company is confident of strong prospects of this division due to anticipated growth in infrastructure and affordable housing construction demand in India as well as globally.
- The company's Aluminum Extrusion and Fabrication plant in Aurangabad to manufacture 17,500 MT p.a. of Aluminum Extrusion and 7,20,000 Sq. mts. p.a. of Aluminum Fabrication has commenced production which is being gradually ramped up.



TEXTILE – SEGMENT OUTLOOK

- Revenue from Operations of Textile (Fabric, Garment and Yarn) Division increased from ₹ 492 Crores to ₹ 592 Crores for 12 months ended, Mar 2025 despite challenging environment in Textile Segment. EBIT for the year ended March 2025 stood at ₹ -39 Crores as against ₹ -17 crores in year ended March 2024. Recently set-up spinning unit in subsidiary company at Amravati has booked depreciation of ₹ 25 crores for the year ended March 2025 as against ₹ 0.50 crores for the year ended March 2024.
- The Textile segment of the Company has been observing pressure from market forces from quite some time. Demand of finished products in both domestic & International markets had come down which has affected overall performance of the division.
- Amravati Spinning plants of the Company continues to give positive EBIDTA.
- Company is hopeful that market condition for Cotton Yarn, Fabric and Garments will improve in future.





ENGINEERING DESIGNING SERVICES – SEGMENT OUTLOOK

- Revenue from Operations has increased from ₹198 crores to ₹210 crores for 12 months ended, Mar 2025. EBIT have reduced from ₹38 Crores to ₹ 30 Crores mainly due to additional cost incurred on operational as well as marketing resources and expenses related there to for tapping new markets and growth, results of which will be seen in the coming quarters.
- Engineering Division of the Company has been growing steadily & the same is expected to continue.
- Going forward, Company expects the demand for its services in this division to significantly increase due to strong acceptance of company's offshore global delivery model.



CREDIT RATING





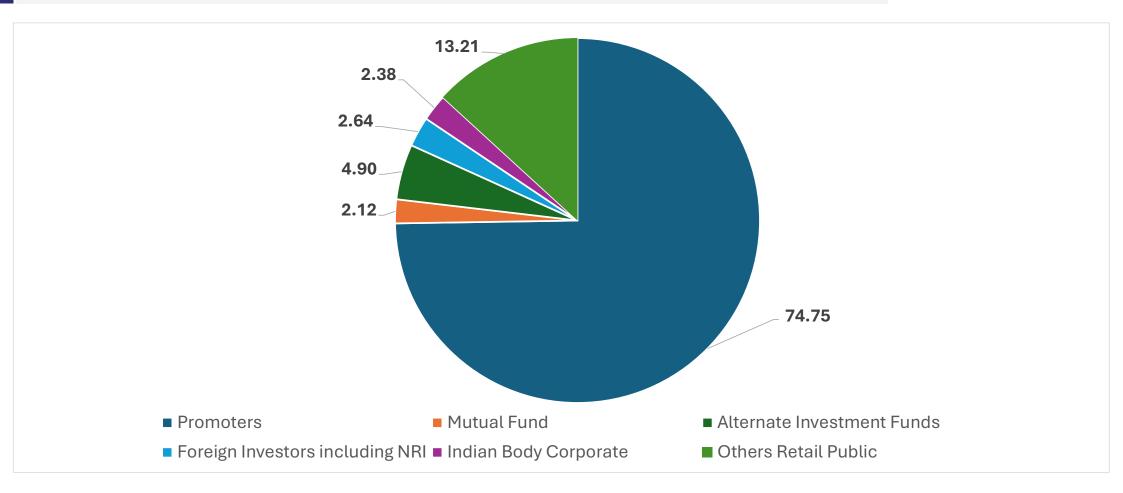


Total Bank Loan Facilities Rated : Rs. 976 crore

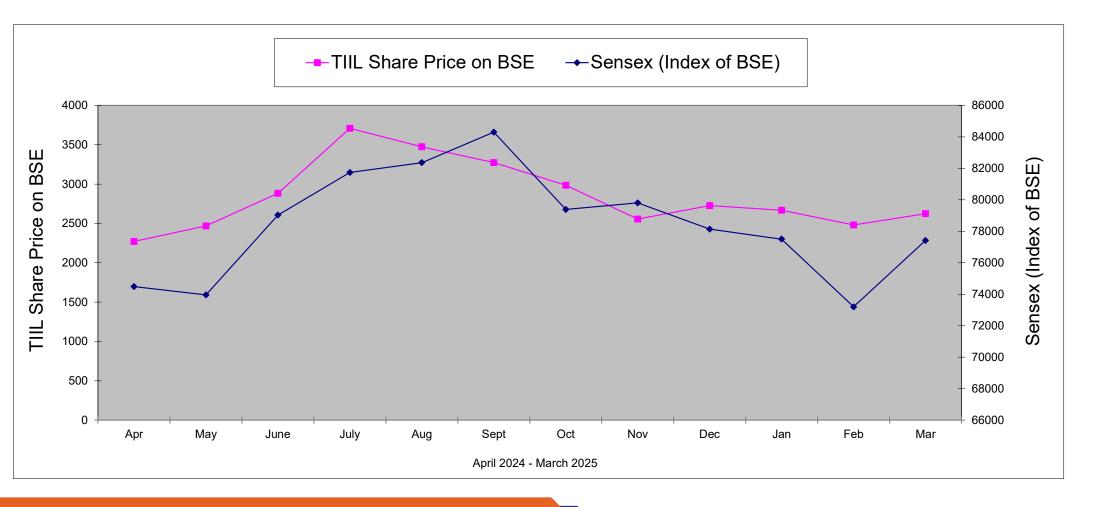
Long Term Rating : CRISIL AA-/ Stable

Short Term Rating : CRISIL A1+

SHAREHOLDING & EQUITY STRUCTURE (as on 31.03.2025)



SHARE PRICE ON BSE



THANK YOU

For any clarifications, pls contact:

Mr. Anil Gadodia. Head – Finance. anil.gadodia@technocraftgroup.com